

## **GUIDANCE FOR**

# REGISTRATION



**SUBMISSION** 



7th Asia International Conference on Tribology & 9th China International Symposium on Tribology (ASIATRIB2024 & CICT2024)

## **REGISTRATION GUIDANCE**

1. Create an account	P3 (Steps 1-3)
----------------------	----------------

- 2. Register for the conference P7 (Steps 4)
- 3. Payment P8 (Steps 5-9)
- 4. Receipt/Invoice & Fapiao P13/P14
- 5. Accompanying Person Registration P15



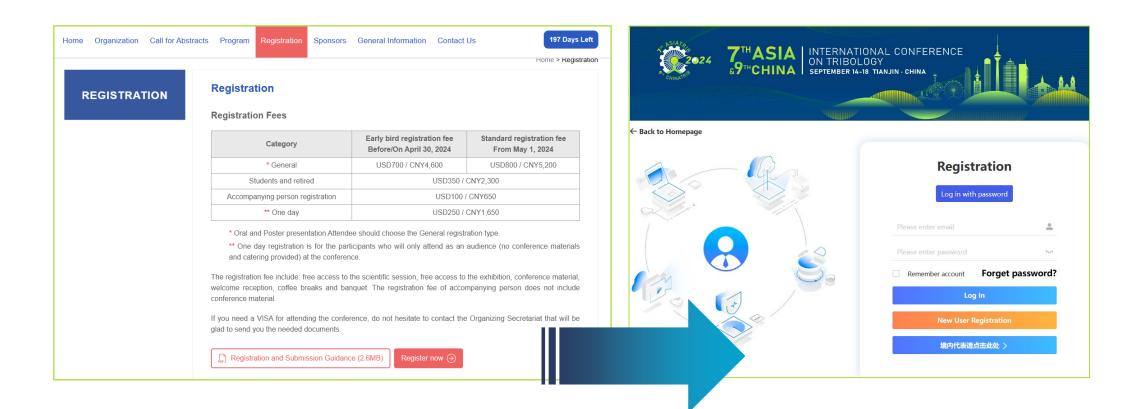
- Visit our official website <a href="http://www.asiatrib-cict2024.com/">http://www.asiatrib-cict2024.com/</a>.
- Click 'Registration' button on the home page.





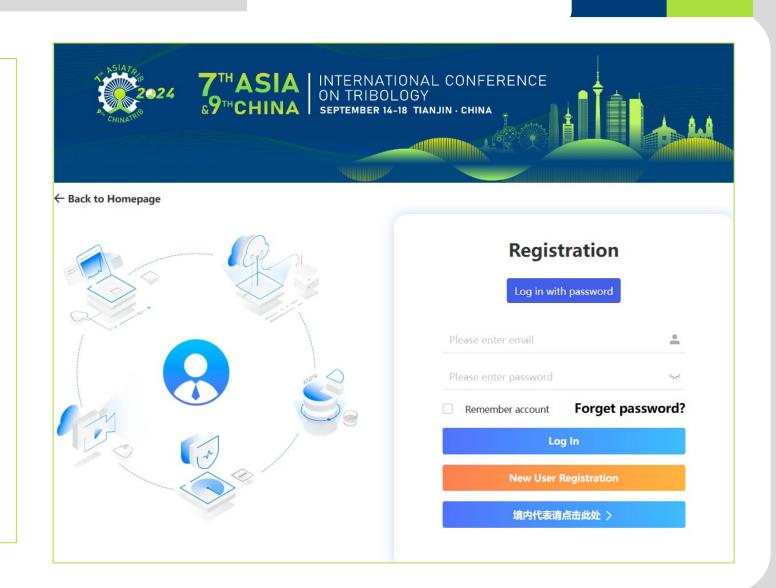
## STEP 2

- Click Register now (9) button on the REGISTRATION webpage to enter the registration system.





- For International Delegates, click
  'New User Registration' to
  create your ASIATRIB2024 &
  CICT2024 account.
- For <u>Domestic Delegates</u> from Mainland China, click '境内代表 请点击此处' to create your new account.
- If you have already had one,
   please click 'Log in' to log in to
   your account. [TURN TO STEP 4]





### STEP 3



- Fill in your information. Kindly note that all fields marked with an asterisk (\*) are required.

A Individual registration * Required Fields		
* E-mail	il Please enter	
	Please use the work email address you use daily. Notifications related to the conference will be sent to this email address.	
* Set password	Please enter	
	1) The password must be at least 8 characters long. 2) The password should contain two of the four character types: Uppercase letters, Lowercase letters, Numbers, Symbols.	
* Confirm password	Please enter	
* Given Name	Please enter	
* Family Name	Please enter	
* Title	○ Prof. ○ Dr. ○ Mr. ○ Mrs. ○ Ms. ○ Other	
Gender	○ Male ○ Female	
Department	Please enter	
* Affiliation	Please enter	
* Address	Please enter	
Postal Code	Please enter	

* City	Please enter	
* Country/Region	Please select ▼	
Telephone	Please enter	
* Do you need visa invitation letter?	No Yes  If you need a visa invitation letter, please complete the following information and inform us by sending an email to asiatrib-cict2024@chinastargroup.com.	
* Will you attend the banquet on September 17, 2024?	○ No ○ Yes	
*Verification Code	Verification Code k q q m	
	Submit Return	

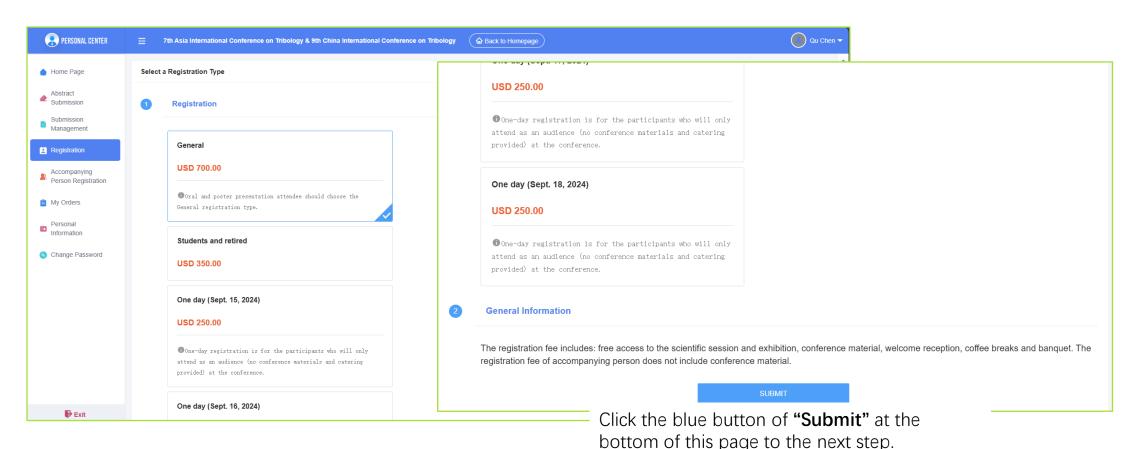
- If you need a visa invitation letter to apply for a visa, please select '**Yes**' and answer all the questions under this column.
- Alternatively, select 'No' to complete the registration first.
   After you have all the information ready, go to "Personal Information" after logging into your account in the 'Personal Center' to request an invitation letter later.

Click the blue "Submit "button at this page's bottom to the next step.



#### REGISTRATION GUIDANCE - Register for the Conference

- When you have done your basic information registration, you will enter your 'Personal Center'.
- Selecting your registration type first by clicking the corresponding registration option.

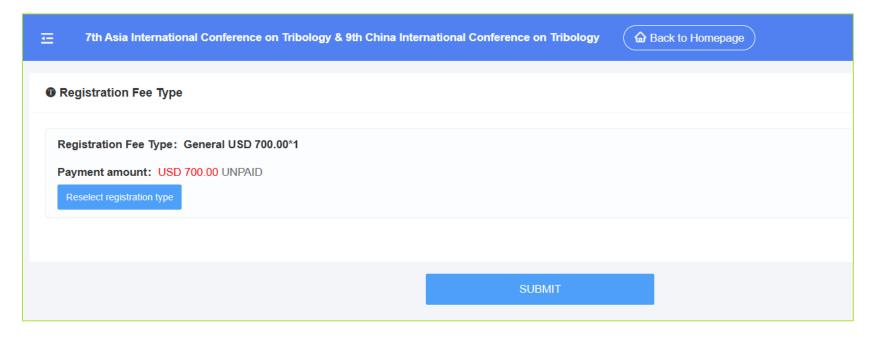




#### **REGISTRATION GUIDANCE** – Payment

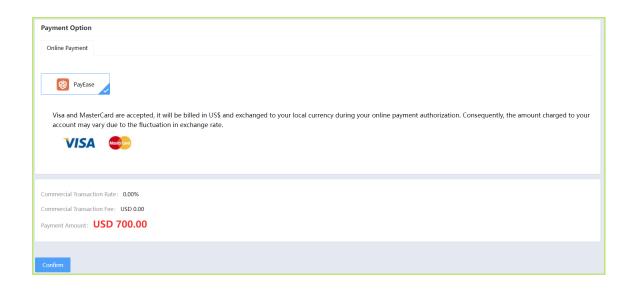


- Click 'Submit' at the bottom of this page to the next step.
- Extra step for delegates from Mainland China:
  - Fill in your Fapiao Information after clicking 'Submit', you will be asked to provide relevant information in the added column. Please go to FAPIAO 中宾发票 for further instructions.



#### REGISTRATION GUIDANCE – Payment

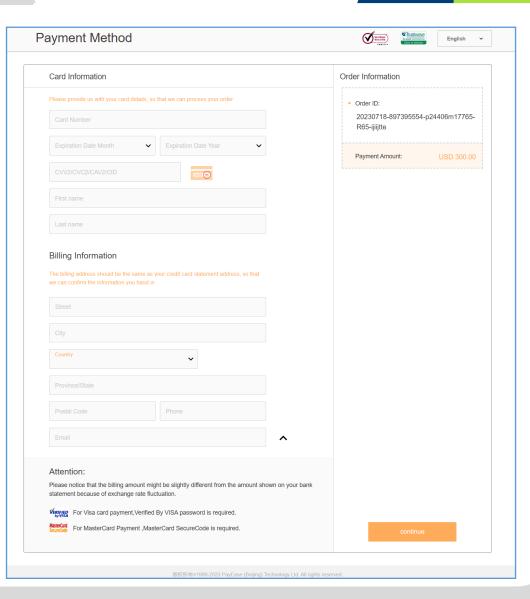
- Select your payment method.
- Online Payment Recommended
  - International Delegates: PayEase (Visa, MasterCard)
  - Domestic Delegates: PayEase (ChinaUMS, Wechat, Alipay)
- > Select 'PayEase'
- Click on 'Confirm' and follow the instructions on the next page.





#### REGISTRATION GUIDANCE - Payment

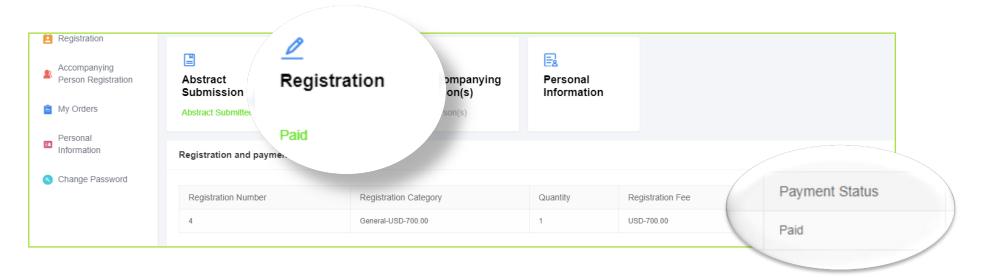
- Online Payment
- Please fill in your 'Card Information' and 'Billing Information' on this page to proceed the payment.
- Kindly note that ONLY VISA/MASTER card could be used for online payment.





#### REGISTRATION GUIDANCE – Payment

- After completing the above steps, you can return to the Home Page of your Personal Center to check the payment status.
- If you complete 'Online Payment', the payment status will be updated automatically in 3 minutes.
- Once your payment is received successfully, your payment status will be confirmed as 'Paid', then you have completed your registration.





#### REGISTRATION GUIDANCE – Payment

## STEP 9



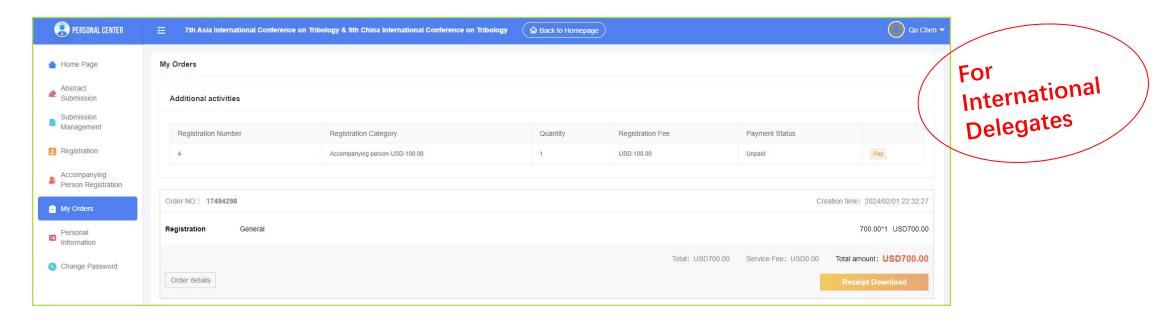
Offline Payment Option

Bank Transfer – If you need to make the payment via bank transfer, please request the bank payment details via email to asiatrib-cict2024@chinastargroup.com.



## REGISTRATION GUIDANCE RECEIPT/INVOICE

- Your RECEIPT can be viewed in 'My Orders' of your 'Personal Center'.
- Find your registration payment order and then click on 'Receipt Download', then you can get your receipt in PDF format.
- If you need INVOICE, or you would like to add other information to the receipt, please contact us via asiatrib-cict2024@chinastargroup.com.





#### **REGISTRATION GUIDANCE**

## FAPIAO 中宾发票



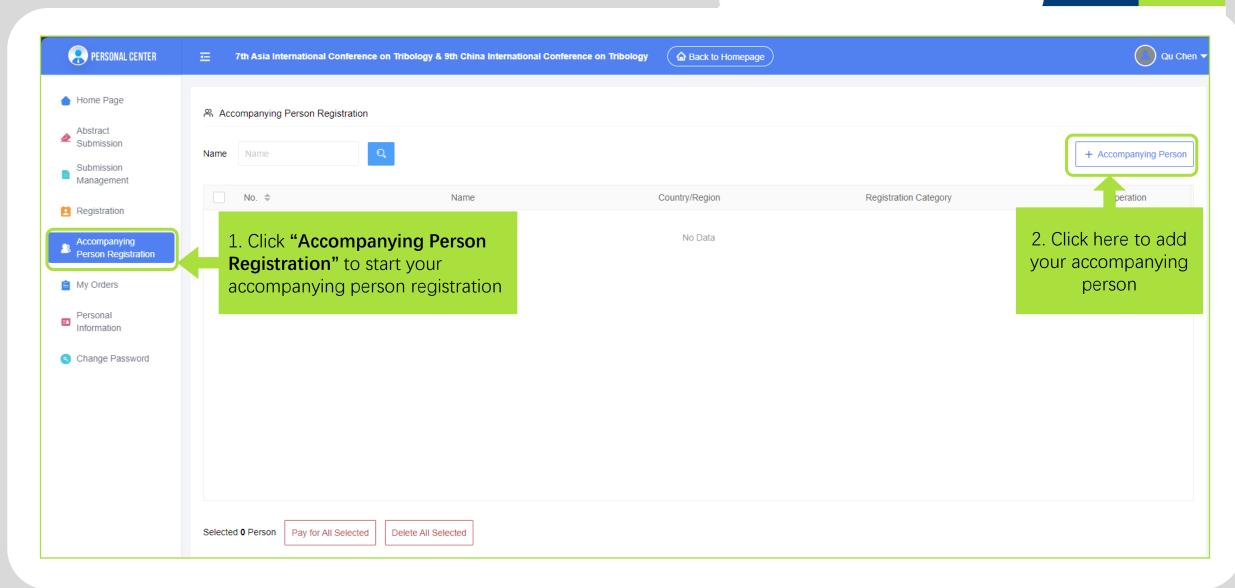
中国境内代表 (国籍选择China的代表) 在【STEP 5】页面有额外的发票信息登记栏。请您根据实际情况,填写发票信息。

- 本次大会提供增值税普通电子发票,发票将在会议结束后2周内统一开具,通过邮件发至您所填的收票人邮箱。
- ▶ 如您注册缴费后因单位财务流程需要会前开具发票,请发邮件至 asiatrib-cict2024@chinastargroup.com联系会务组。
- ▶ 如您通过汇款注册支付了多人注册费,有合并开票或分开开票的需求,请您将需求发送至: asiatrib-cict2024@chinastargroup.com, 工作人员在收到您的信息后,会尽快与您联系。
- 如您在支付阶段忘记填写发票信息,或提供的发票信息有误,请您将发票信息 以邮件形式发送至上一条中的邮箱,工作人员在收到您的发票信息后,会尽快 与您联系,并补全/订正发票信息。



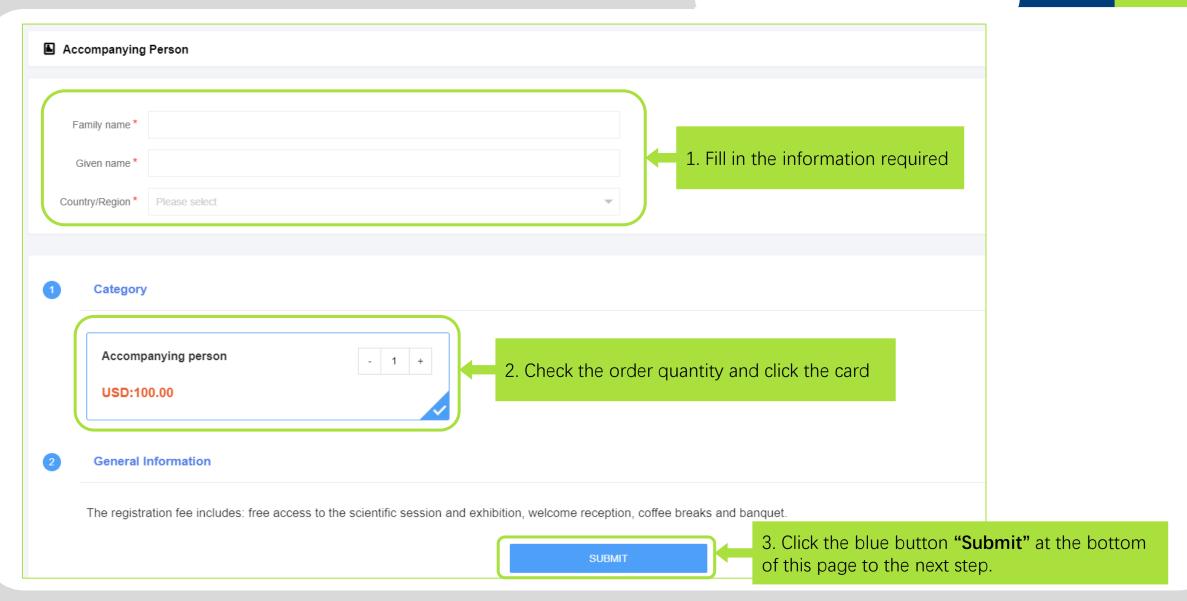


### **REGISTRATION GUIDANCE** Accompanying Person



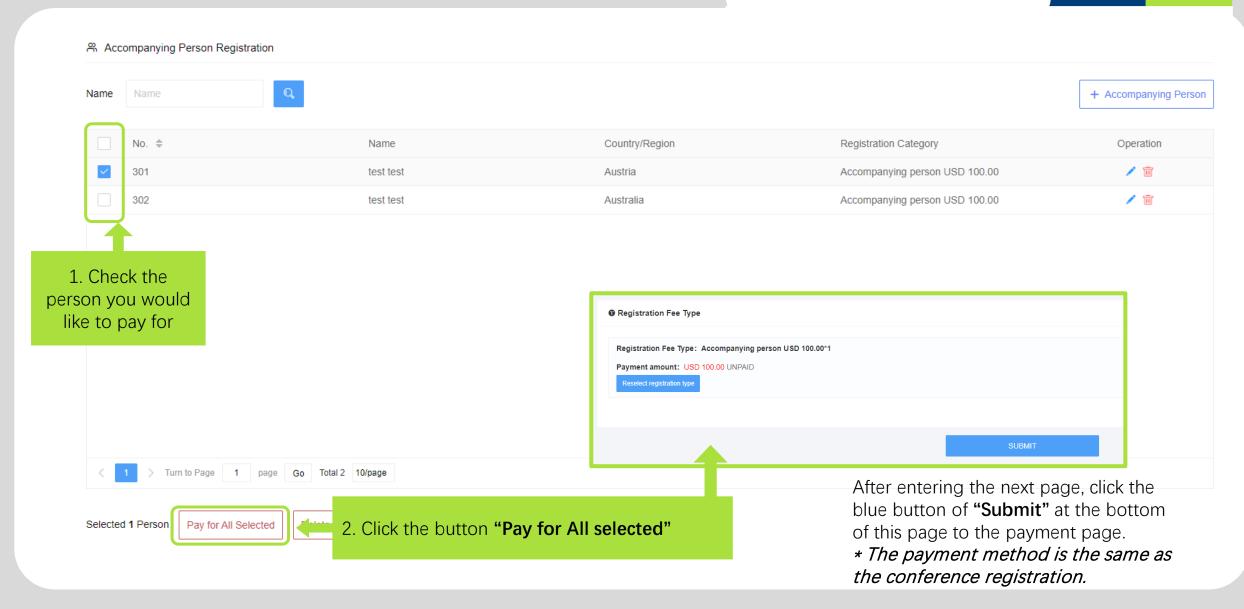


#### **REGISTRATION GUIDANCE** Accompanying Person





#### **REGISTRATION GUIDANCE** Accompanying Person

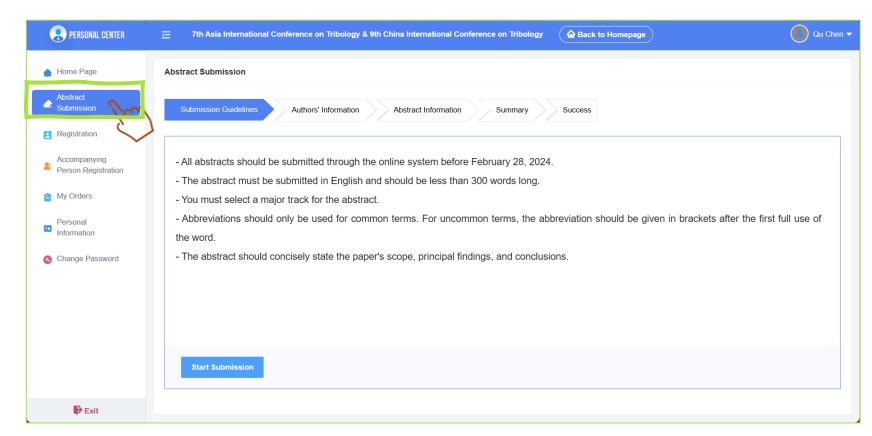


7th Asia International Conference on Tribology & 9th China International Symposium on Tribology (ASIATRIB2024 & CICT2024)

## ABSTRACT SUBMISSION GUIDANCE

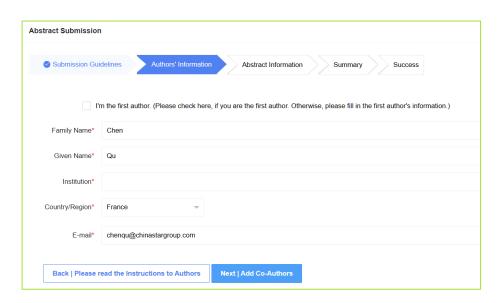


- Before your submission, if you do not have an account, you need to follow registration Steps 1 3 to create a new account first.
- Click 'Abstract Submission' to start your submission.
- Submission Guidelines, click the blue button of 'Start Submission' at the bottom of this page to the next step.





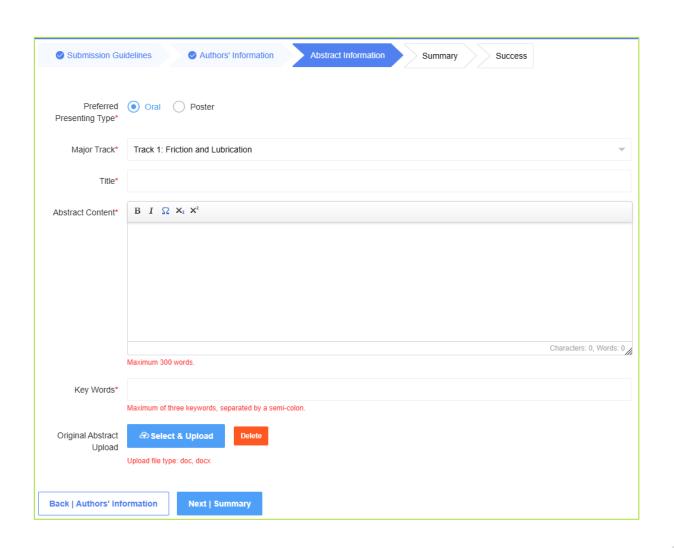
- Fill in the authors' information as requested step by step.
- If you are the first author of the abstract, you could select "I'm the first author' to fill in the first author's information automatically.
- Click 'Next' and then you can add information about other authors of your abstract.
- After filling in all the authors' information, click'Next' to the next step.



Abstract Submission	
Submission Guidelines Authors' Information Abstract Information Summary Suc	oess .
✓ Institution Add Institution	
1. China Star	↑ ↓ ∠ 🗑
∨ All Authors  Add Author	
No. 1 Author	2
Given Name: Qu Family Name: Chen   Orresponding auth  Work Unit: China Star	Presenting author
Back   First Author Information Next   Abstract Information	



- Fill in your abstract information.
- Kindly note that all fields marked with an asterisk (\*) are required.
- Click 'Next' to make the final check of your abstract.





## STEP 4

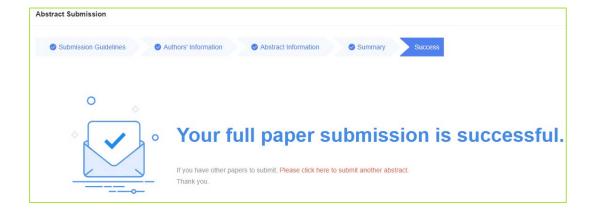
- Check the information about your abstract. If you want to modify it, you could click 'Back' to return to the previous step.
- Click 'Next' to save your abstract in the submission system.

You have completed your abstract submission.

Thank you for your contribution ASIATRIB2024 &

CICT2024!

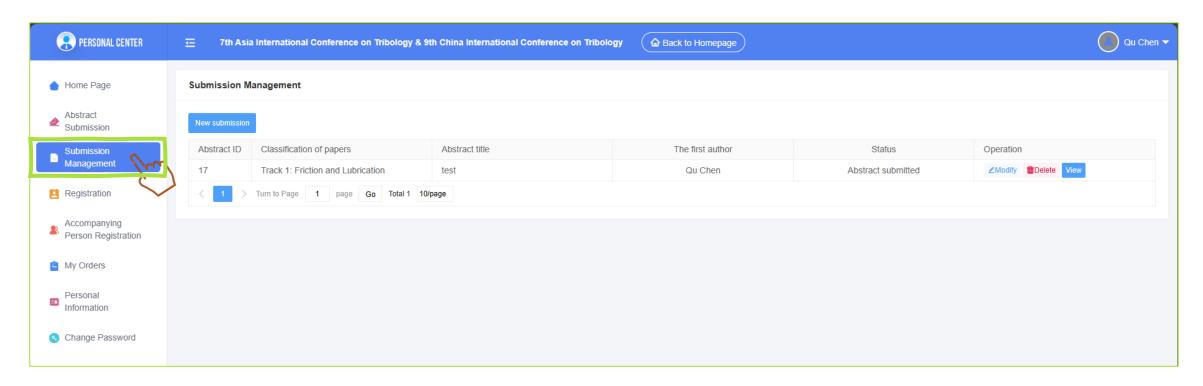
Abstract Submission	
Submission Guidelines	Authors' Information Abstract Information Summary Success
	Preferred Presenting Type: Oral
	Major Track: Track 1: Friction and Lubrication
	test
	·
	<u>Qu Chen</u> ^ China Star
test lest lest lest lest lest lest lest	
Back   Abstract Information	Next   Submit Abstract





## SUBMISSION MANAGEMENT

- Click 'Submission Management' of your 'Personal Center' to Modify, Delete, and View your submitted abstract(s)





We very much looking forward to hosting you in Tianjin this fall! Should you have any questions, please feel free to let us know.

Ms. Chen Qu

E-mail: asiatrib-cict2024@chinastargroup.com